Middle-Tier Database Caching for e-Business *

Qiong Luo[#] Sailesh Krishnamurthy⁺ C. Mohan^{δ} Hamid Pirahesh^{δ}

Honguk Woo^{θ} Bruce G. Lindsay^{δ} Jeffrey F. Naughton[#]

* Work done at IBM Almaden Research Center

[#]Computer Sciences Dept, University of Wisconsin, Madison, WI 53706

⁺Department of EECS, UC Berkeley, Berkeley, CA 94720

^δIBM Almaden Research Center, 650 Harry Road, San Jose, CA 95120

⁶Department of Computer Sciences, University of Texas-Austin, Austin, TX 78712 Contact email: {mohan@almaden.ibm.com, qiongluo@cs.wisc.edu}

ABSTRACT

While scaling up to the enormous and growing Internet population with unpredictable usage patterns, E-commerce applications face severe challenges in cost and manageability, especially for database servers that are deployed as those applications' backends in a multi-tier configuration. Middle-tier database caching is one solution to this problem. In this paper, we present a simple extension to the existing federated features in DB2 UDB, which enables a regular DB2 instance to become a DBCache without any application modification. On deployment of a DBCache at an application server, arbitrary SQL statements generated from the unchanged application that are intended for a backend database server, can be answered: at the cache, at the backend database server, or at both locations in a distributed manner. The factors that determine the distribution of workload include the SQL statement type, the cache content, the application requirement on data freshness, and cost-based optimization at the cache. We have developed a research prototype of DBCache, and conducted an extensive set of experiments with an E-Commerce benchmark to show the benefits of this approach and illustrate tradeoffs in caching considerations.

1. INTRODUCTION

Various caching techniques have been deployed to increase the performance of multi-tier web-based applications in response to the ever-increasing scale of the Internet. Such applications typically achieve a measure of scalability with application servers running on multiple (relatively cheaper) systems connecting to a single database system. This, however, does not solve the scalability problem for backend database servers. One way to address this problem is middle-tier database caching (shown as the gray box in Figure 1), which is deployed in the middle,

Permission to make digital or hard copies of all or part of this work for personal or classroom use is granted without fee provided that copies are not made or distributed for profit or commercial advantage and that copies bear this notice and the full citation on the first page. To copy otherwise, or republish, to post on servers or to redistribute to lists, requires prior specific permission and/or a fee.

ACM SIGMOD'2002, June 4-6, 2002, Madison, Wisconsin, USA. Copyright 2002 ACM 1-58113-497-5/02/06...\$5.00.

usually at the application server, of a multi-tier web site infrastructure. Example commercial products include the Database Cache of Oracle 9i Internet Application Server [19] and TimesTen's Front-Tier [22].



Figure 1: Middle-Tier Databas Caching

In a multi-tier e-Business infrastructure, middle-tier database caching is attractive because of improvements to the following attributes:

- (1) *Scalability:* by distributing query workload from backend to multiple cheap front-end systems.
- (2) *Flexibility:* with QoS (Quality Of Service) control where each cache hosts different parts of the backend data, e.g., the data of *Platinum* customers is cached while that of ordinary customers is not.
- (3) *Availability:* by continued service for applications that depend only on cached tables even if the backend server is unavailable.
- (4) *Performance:* by potentially responding to locality patterns in the workload and smoothing out load peaks.

Using a general-purpose industrial-strength DBMS for middle-tier database caching is especially attractive to e-Businesses, even though there have been special-purpose solutions (for example, e-Bay uses its own front-end data cache [18]). This is mainly due to crucial business requirements such as reliability, scalability, and manageability. For instance, an industrial-strength DBMS closely tracks SQL enhancements, and provides a variety of tools for application development. More importantly, it provides transactional support, multiple consistency levels, and efficient recovery services. Finally, an ideal cache should be transparent to the application that uses it, and this is difficult to achieve with a special-purpose solution. We would also like to take advantage of existing replication support in commercial products rather than developing and supporting home-grown customer solutions.

Many research questions arise in using a full-fledged database engine for middle-tier database caching, and the answers to some of them affect the relevance of others. In decreasing order of importance, these are:

- (1) What are the performance bottlenecks in e-Business applications, or in other words, are we addressing the right problems by focusing on database caching?
- (2) Will performance be acceptable using a commercial DBMS as a middle-tier data cache? Features such as transactional semantics, consistency, and recovery come with some overhead. What features can be dispensed with in such an environment?
- (3) What database caching schemes are suitable for e-Business applications?
- (4) How can a database caching scheme be implemented in a commercial database engine and how does it perform under realistic e-Commerce workloads?
- (5) What is the impact of running a database server in the same computer as an application server?
- (6) How can we generalize these results to other kinds of web applications?

Most of these questions remain open, partly due to the diversity of e-Commerce applications and the complexity of these systems.

In this paper, we attempt to answer some of these questions. We start with examining the opportunities in e-Commerce applications for middle-tier database caching by running an e-Commerce benchmark on typical web site architectures. We observe that this benchmark generated a large number of simple OLTP-style queries, their table accesses were highly skewed on a few read-dominant tables, and there was a clear separation between write-dominant tables and read-dominant tables. We find that web application clones could scale up to heavy loads and this leaves the backend database server to eventually become the performance bottleneck in the system.

We then explore how to extend DB2 so that it can be used as a middle-tier database cache. By extending DB2's federated features, we turned a DB2 instance into a table level database cache without changing user applications. The novelty of this extension is that query plans at the cache may involve both the cache and the remote server based on cost estimation. Through experiments, we showed that the overhead of adding a fullstrength DBMS as a middle-tier database cache was insignificant for e-Commerce workloads. Consequently, middle-tier database caching improved users response time significantly when the backend database server was heavily loaded.

The remainder of the paper is organized as follows. In Section 2, we present our prototype middle-tier database cache (called *DBCache*) that leverages existing features of federated technology in a commercial DBMS engine (DB2). In Section 3, we describe our overall evaluation methodology with an e-Commerce benchmark. We then present our experimental results to show the performance impact of middle-tier database caching (Section 4). We discuss related work in Section 5 and conclude in Section 6 with our agenda for future research.

2. TURNING DB2 INTO A DBCACHE

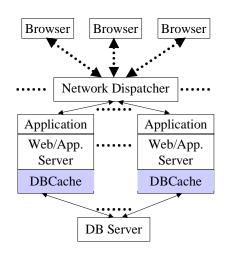


Figure 2: Deploying DBCache

In this section, we will first discuss our design considerations for the DBCache. Then, we present our cache initialization tool and our modification to the DB2 engine.

2.1 Design Considerations

The goal of our DBCache is to improve the performance and scalability of web-based applications by distributing query processing to the clones of the applications and the underlying application servers (as in Figure 2). With this goal in mind, we examine the design requirements, our choice of caching schemes and existing mechanisms.

2.1.1 Requirements

The first requirement in our design of DBCache is that neither the application, nor the underlying database schema should have to change. Firstly, it is desired that the decision to deploy a DBCache could be made for an arbitrary shrink-wrapped application by local administrators who do not have access to the application source code. Secondly, requiring the application to be cognizant of the DBCache would result in increased complexity, which is undesirable especially given that cost and maintainability are already major problems in such environments. We aim to make it easy for database administrators to set up the cache database schema, and make the DBCache be transparent to the applications at run time.

The second requirement is to support reasonable update

semantics. Update transactions increase resource contention at the backend database server as well as the cost for cache consistency maintenance. Fortunately, E-commerce applications have high browse-to-buy ratios (read-dominant) and high tolerance for slightly out-of-date data. This allows us to defer update propagation to the cache so that it affects on-line transactions as little as possible. Nevertheless, time limits on the deferral of cache synchronization are necessary to ensure reasonable freshness of cached data.

Other requirements include support for failover of incoming requests to a failed cache node to another cache node, and dynamic cache node addition and removal. These requirements are aimed at increasing system availability, manageability, and incremental changes to capacity.

2.1.2 Choice of Caching Schemes

Given the above requirements, we have the task of choosing a caching scheme for DBCache. We categorize caching schemes by the unit of logical data (base or derived) that is cached as follows: full table, a subset of a table, an intermediate query result, or a final query result. Although (full) table level caching can be viewed as a full table scan query, it is the only scheme among the four that needs only schema information of the cached table. In contrast, other schemes need to know extra information, such as the query definitions that correspond to the current cache content. Therefore, we regard the latter three as query result caching and consider caching a subset of a table as a special case of an intermediate query result.

Table level caching has several advantages, with the most definitive ones being the ability to answer arbitrary queries on cached tables. However, updates on a table must reach all nodes that cache this table within a reasonable amount of time. If the queries are expensive, table level caching does not save any computation even on a cache hit unless the access paths are different and/or the cache node is less loaded. In comparison, query result caching schemes may save expensive computation on a cache hit. The downside is that they require complex schema definitions for deployment, complex query rewriting at runtime, and complex update logic to minimize the number of cache nodes to synchronize.

The relative performance of these caching schemes is determined by the characteristics of the data and workload. From our observations on an E-Commerce benchmark and anecdotal knowledge of real world e-Businesses, table level caching seems to be sufficient for these applications. The simple OLTP-type queries do not need complex intermediate result caching, the small number of frequently queried tables serve as easy candidates for table level caching; and the clean separation of read-dominant tables and write-dominant tables enables selectively caching tables to reduce update propagation costs.

Accordingly, as the first step of turning DB2 into a middletier data cache, we explore table level caching. Other techniques such as subset caching and intermediate result caching in the form of materialized views and final query result caching at a call-level interface library (such as a JDBC driver) are also on-going work at IBM but are out of the scope of this paper.

2.1.3 Leveraging Existing Mechanisms

Having decided on table level caching, our problem is the following: given a web application that cannot be changed, its backend database schema, and its database workload, generate the middle-tier cache database schema, and process the SQL statements utilizing both the cache and the backend database.

In our research prototype, we chose to exploit the existing DB2 federated features instead of developing a special-purpose cache manager. One reason is that there is an interesting match between the existing federated features and the query routing function needed in our cache. Moreover, our approach allows us to handle distribute queries effectively, where it is possible for the optimizer to decide what portion of the query should be processed in the front end and what portion in the backend.

The federated features in DB2 V7 first appeared in IBM's DataJoiner [10] product. Users can access IBM and some non-IBM databases, relational data and non-relational data, as well as local data or remote data through a single federated DB2 database. The local database, called a *federator*, translates a user query over local aliases for remote data into a distributed query to remote data sources. When setting up a federated database, users need to create references in the local database to remote data sources, for example, a *node* to identify a remote host, a *server* for a remote database.

If we use a federator to model a cache, and a remote data source to be the backend database, we instantly have almost all the desired query routing capability that we need. We can therefore design the cache schema to be such that all cached tables are local tables, and all un-cached tables to be nicknames of the backend tables. SQL statements submitted to the cache are compiled as usual; if a statement involves nicknames, the federated features of DB2 will estimate the cost of query execution at the remote server, decide on predicate pushdown based on the cost estimation, and generate a distributed query plan.

We aim to keep the data in our DBCache consistent using standard replication techniques. In our approach, all updates must happen in the backend, and we use DataPropagator/Relational (DPropR) [11] to propagate the updates from the backend to the cache. DPropR is IBM's tool for asynchronous data replication for relational databases. It consists of three independent programs: an administration program, a data change *capture* program, and an update *apply* program. The three programs communicate with one another through a set of tables called *control tables*. Users can subscribe replication requests using GUI tools and the subscription information is stored in the control tables. Subscriptions can be on a set of tables, possibly with some selection predicates on tables. Users can also specify the frequency of update propagation, the minimum size of each data transfer, among other options.

2.2 Cache Initialization

Implementing table level caching using DB2 consists of two pieces of work. The first is a tool for initializing the cache. The second is to modify the DB2 engine for query routing. In addition, for reasons explained below, DPropR also has to be modified slightly. In this subsection, we describe our tool called *DBCacheInit*.

First, the tool collects necessary access authorization information about the backend database, such as the server name, the backend database name, and user/password information. Then, it uses that information to examine the catalog of the backend database, and further collects information about existing tables, views, indexes, referential integrity constraints, and so on. Information about triggers, stored procedures, or user-defined functions is not collected, as they may be involved with updates, and in this version, we want all updates to happen only at the backend.

Ideally, after collecting information about the backend database, the tool should examine a snapshot of a typical workload consisting of SQL queries, and decide which tables to cache. This is a similar problem to that solved by DB2's Index Advisor, which recommends indexes based on query workload and available disk space. Therefore, in our tool, we presume that selection of the cached tables versus uncached tables is provided a-priori.

Once the tables to cache are determined, the tool then creates a cache database with the same name as that of the backend database, unless specified otherwise, and replicates the to-becached tables at the cache database. For each table that is not to be cached, the tool creates a nickname for it at the cache database, with the same name as the corresponding table at the backend. In addition, all views in the backend are recreated in the front-end. By setting up names of cached tables and nicknames identical to their counterparts at the backend database, the user application does not need to change or even be aware of the existence of the cache database. The DB2 federated query processor will decide how to process queries.

Finally, for the cached tables, we need to load their initial data. We also need to set up replication subscriptions for them so that when the tables in the backend database change, the cached tables will be brought up to date asynchronously. We use DPropR for this purpose. When the cached tables are subscribed for update propagation, and the capture and apply programs start running, the cached tables are loaded with the data from their counterparts in the backend database and are updated asynchronously at the specified frequency.

2.3 Inside DBCache

Inside the DBCache, we achieve query routing by introducing an automatic passthru, or *auto-passthru* mechanism based on DB2's existing passthru mechanism.

The existing mechanism relies on the commands *set passthru <remote-server-name>* and *set passthru reset*. All statements submitted after a passthru session has been turned on and before it has been reset, are sent to the specified remote server directly. The exception to this is another "set passthru" command. If a user sets passthru to Server A and then sets passthru to Server B before resetting passthru, the statements before *set passthru B* are

sent to Server A directly, and after *set passthru B* to Server B directly, implicitly ending the passthru to Server A. When a *set passthru reset* is issued later, the passthru mode to B is then ended. Note that this model is different from a truly nested or a stack model.

Unlike the existing passthru mechanism, we do not depend on explicit passthru set and reset commands, as that will require application modification. Instead, *auto-passthru* takes place in the DBCache. Three factors affect where a statement is executed: (1) statement type, whether it is a UDI (Update/Delete/Insert) or a query (Select), (2) the current value of the REFRESH AGE register, which indicates the user's tolerance for out-of-date data, and (3) any nicknames in the query.

More specifically, if a statement is a UDI, auto-passthru sends it through to the remote server. If a statement is a read-only query, auto-passthru examines the current value of REFRESH AGE to decide further: if the value is zero, it means that the user has requested the most-up-to-date data. In this case, auto-passthru will send the statement through to the backend database server to ensure the freshness of the data. Otherwise, the auto-passthru mechanism will allow the query to be executed locally at the cache. Interestingly, if a query is routed to the local database but involves nicknames, then the existing federated query processing takes over: if the query involves any cached tables, then a distributed query plan is generated; otherwise, a remote-only plan is chosen. Finally, statements other than a UDI or a query, such as Data Definition Language (DDL) statements, are directly passed to the backend database on the assumption that it is what the user desired. The philosophy here is that the user is in general unaware of the existence of the cache, and so any schema change should be effected at the backend database.

For situations where a user is aware of the cache's existence (such as creation of local indexes), we need a way to capture the user's intent. An example of a situation where operations are explicitly targeted at the cache database is the DPropR apply program. This application propagates data updated on the backend database to the cache database. Since DpropR reuses the SQL API, the cache DBMS engine has no way of knowing that these updates are targeted at the cache database, and so we have to ensure that auto-passthru does not send them to the backend database again. Other administration activities over the cache database face the same problem. We solve this problem by providing an SQL statement set passthru local. Applications use this command to indicate that the following statements should be executed locally even in the DBCache. Like a normal passthru, this can be turned off with the set passthru reset command. In our case we modified the DPropR apply program to let it issue set passthru local command right after it sets up a connection to the cache database for applying changes.

3. EVALUATION METHODOLOGY

There are at least two alternative ways to examine the performance impact of middle-tier database caching in e-Business applications. One alternative is to apply our prototype in the field and perform case studies. Unfortunately, this is seldom viable for various business reasons. Moreover, with the diversity of these applications and workloads, it may be difficult to gain insights from case studies. The other alternative is to pursue simulation studies. The problem there is that it may be extremely difficult to model the complex running environments of e-Commerce applications.

Therefore, we chose to pursue a middle-of-the-road approach to test out our ideas. We used hardware and software components that are popular in real e-Commerce applications to build our testing environment. We chose an e-Commerce benchmark called ECDW (Electronic Commerce Division Workload) to be the test target application. This benchmark is developed and used internally by the WebSphere Commerce Server Performance group at IBM Toronto Lab. It is similar to the TPC-W benchmark [23], but has more features that are typical in e-Commerce applications.

We tested the ECDW workload in several typical server-side configurations. We chose to use production DB2 in all configurations, instead of using production DB2 for some configurations and using our DBCache prototype for some other configurations with a middle-tier database cache. The main reason was that we wanted to compare the caching scheme results with the non-caching results without worrying about the effects of implementation differences. Therefore, for configurations with middle-tier database caching, we created special database schema at the middle-tier to simulate the effects of caching. By "simulating" table level caching using the existing DB2 federated features, it is sufficient to show how this scheme performs.

Disclaimer: The usage of the ECDW benchmark throughout this paper is for us to gain insights in an e-Commerce application and test our ideas. It neither was intended for nor should be in any way viewed as the best possible performance results for any specific IBM or non-IBM products.

3.1 Benchmark Description

The ECDW benchmark was designed through close interactions with a wide range of customers in order to reflect the key characteristics of real world e-Commerce applications. It simulates web users accessing an on-line shopping mall. It uses IBM's WebSphere Commerce Suite (WCS) [13] on the server side, and Segue Software's SilkPerformer [21] tool on the browser side. We describe WCS, SilkPerformer, and ECDW itself in order.

WCS is an integrated solution used by e-commerce sites in various industries. A sample set of customers are: BuyUSA, InfinityQS, Mazda's Competition Parts Program, Milwaukee Electronic Corporation, and IBM's own shopIBM site (www.ibm.com). It provides services for creating, customizing, running, and maintaining on-line stores throughout their entire lifespan of operations. On the database side, it has more than 500 tables, many indexes, constraints, and triggers. There are tools to create the database schema and load in data. On the application side, it uses an Enterprise Java Bean (EJB) framework so that developers can program database accesses without being directly bound to the underlying database schema. Furthermore, customers can and do extend the database schema as well as the application, by creating new columns and tables and new EJBs. SilkPerformer is a load and performance testing tool for ebusiness web applications. It emulates workloads that testers specify, such as number of concurrent users, testing period, testing scenarios, and other options. The tool warms up the testing environment, does the measurement, and finishes with a proper shutdown process. All the measurements are performed on the client side; in the normal configuration, no instrumentation is done at the web server, application server, or backend database server. The measurement output includes throughput, response time, user-defined counters, user-defined timers, and other numbers, both on a running basis and on an aggregation basis.

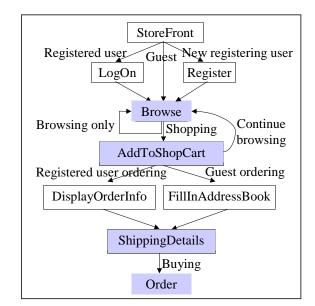


Figure 3: Regular Shopping Scenario

The ECDW benchmark uses around 300 tables in the WCS schema. The database size can be small (10,000 items, 650MB), medium (30,000 items, 2GB), or large (50,000 items, 3.5GB). The *regular shopping scenario* is defined in a SilkPerformer script, which depends on two variables – user type and shop flow. The user types are: new registering user (5%), existing registered user (10%), and guest user (85%). The shop flows are: browsing (88%), browsing and adding to a shopping cart (5%), browsing and preparing an order (2%), and browsing and buying (5%). These ratios were obtained through customer interactions, and thus attempt to mimic common browse to buy ratios at real shopping sites.

The benchmark measures web interactions and web transactions. A *web interaction* corresponds to a user conducting a specific operation at a browser that may involve a few mouse clicks and possibly some user input. For instance, a *LogOn* web interaction is one in which a registered user clicks on the "Log on" link, fills out her information, and clicks on the submit button. A *web transaction* corresponds to an HTTP *session* – a series of user operations, which includes multiple web interactions.

Figure 3 shows the regular shopping scenario of the benchmark. Each box represents a web interaction. A web transaction in the regular shopping scenario consists of the following sequence of web interactions: 1) Go to the front page of

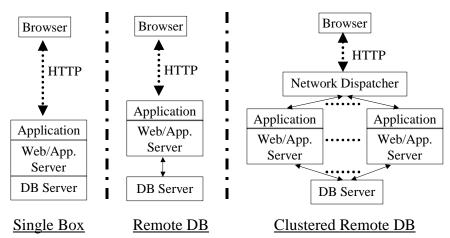
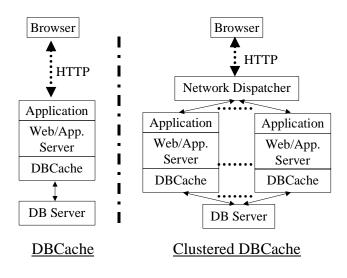


Figure 4: Three Non-Caching Server-side Topologies





the store. 2) If the user is a new registering shopper, register with the site; if the user is an existing registered shopper, log on to the site; otherwise (a guest shopper), go to the next step directly. 3) Browse a few items. 4) If the current shop flow is not just browsing, but also preparing an order or buying, loop a few times adding some browsed products into the shopping cart, and browsing a few items again. 5) If the current shop flow needs to prepare an order, open and fill out the address book for a guest shopper or directly display order information for registered users, and generate the detailed shipping information for all users. 6) If the current shop flow is to buy, finish the order.

Since there are four different shop flows in the regular shopping scenario, a web transaction may end after one of the following four web interactions (grayed boxes as in Figure 3): Browse, AddingToShopCart, ShippingDetails, or Order.

3.2 Server-side Topologies

We benchmarked five server-side topologies, two of them with a middle-tier database cache, and three of them without. The three topologies that do not have a middle-tier cache (shown in Figure 4) are the following: (1) single box, in which the web/application server and the backend database server are on the same machine; (2) remote DB, in which these two components are on two machines; (3) clustered remote DB, in which there are multiple web/application server machines that communicate with the same backend database server. The HTTP requests are distributed to the web application server machines in round-robin fashion through a network dispatcher or some mechanisms like that.

The two topologies that do have middle-tier caching are shown in Figure 5. DBCache topology adds a middle-tier database cache to the Remote DB topology, and Clustered DBCache adds a middle-tier database cache to each web application server in the Clustered Remote DB topology. Note that the single box topology in Figure 4 is essentially a DBCache topology with a 100% cache hit ratio.

3.3 Test Environment Details

We used six computers in the tests. Four of them were IBM Netfinity 3500 server machines with an 800MHz Pentium III CPU and 1GB memory, and two of them were IBM IntelliStation workstations with 930 MHz Pentium III CPU and 512MB memory. The four server machines had Windows 2000 Server and the two workstations had Windows 2000 Professional. All machines had 20-30GB disk space. All machines were on a LAN with a bandwidth of 100Mbits/second.

We installed IBM WebSphere Commerce Suite (WCS) V5.1 on each server system, which includes the IBM HTTP Server (repackaged Apache), WebSphere Application Server (WAS), and DB2 V7.1. We also deployed the ECDW store application (JSP files, HTML files, Java class files, EJB files, etc.) in the WCS instance on each sever system, and created the store database with the large data size (3.5GB) using the scripts and data that come with the benchmark. On one workstation computer, we installed SilkPerformer V3.5 to be used as the test driver (web client). On the other workstation machine, we installed IBM WebSphere Edge Server V3.6 to be used as a network dispatcher to distribute HTTP requests to multiple WAS servers.

We configured DB2 as specified by the ECDW benchmark with appropriate buffer pool and log buffer sizes. To intensify the testing for the database server, we set the *think time* (waiting time between web interactions) to be zero in the ECDW client test driver.

3.4 Database Workload Details

We are especially interested in the characteristics of the database workload from the application. This WCS-based benchmark is a canned application. We used DB2's dynamic SQL statement snapshot tool [12] to capture the SQL execution information on the database server side. It reports the SQL statement text (with '?' representing parameter markers – input variables that are bound at query run-time as opposed to compile-time), the total number of executions, total execution time, number of rows read, and other information.

We examined the SQL statements that were captured through the snapshot tool. For the 1-user regular shopping workload, there were 151 distinct query templates (with parameter markers and literals), consisting of 125 read queries, 14 insert statements, and 11 update statements. For the 30-user regular shopping workload, there were 388 distinct query templates, but still the same 14 inserts and 11 updates as in the 1-user workload. This was because while all the insertions and updates were issued as prepared statements with parameter markers, some queries (for example, checking orders of a particular registered user) were issued with literals and not parameter markers. As a result, the different workloads had a fixed numbers of insert and update templates, but had different numbers of selection templates. This large and varying number of query templates made it difficult for us to analyze the SQL query characteristics of the workloads. Since ordering and registering comprised only a small fraction of the workload, in later experiments we focused on browsing-only workloads, which we created by modifying the original regular shopping workloads.

In a browsing-only scenario, all users are guest shoppers and all transactions are browsing only. We also examined the SQL snapshots of 1-user and 30-user browsing-only workloads. The query templates in the browsing-only workloads were fixed. There were a total of 47 query templates, with 27 of them having parameter markers, and the other 20 not. All of them were simple OLTP style queries, with only 15 of them having joins among two to four tables and the other 32 being single-table selection queries. In total, the browsing only workloads involved 51 tables.

The number of executions of these query templates in browsing-only workload is shown in Figure 6. The top 12 most accessed query templates all had parameter markers in them. Four of them were joins and the other eight were selection queries. Collectively they accessed 15 tables (less than 1/4 of the involved tables of the workload) and consisted of 88% of the total number of SQL executions.

Moreover, in regular shopping workloads, we observed that there was a large degree of overlap between tables with inserts and updates – of the 11 tables with updates and 14 with inserts (there was no deletion in the workload), 9 had both inserts and updates. We observed that there was little overlap between readonly tables with queries and tables with updates and inserts. Only two tables (*userreg* and *users*) were subject to inserts, updates and

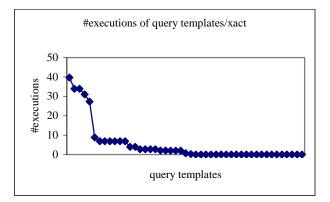


Figure 6: Number of Executions of Query Templates in Browsing

selects, only one table (*member*) was both queried from and inserted into, and one table (*keys*) was queried from and updated to. We also examined if any updates/inserts happened on the tables that were involved in the top 12 most frequent query templates. We found that there was only one such table (the table *users* accessed by the 6th most frequent query template).

In summary, we observed that e-Commerce workloads had short query execution time, highly skewed popularity of tables, and clean separation of read-dominant and write-dominant tables. These characteristics make middle-tier database caching very attractive.

4. EXPERIMENTAL RESULTS

First, we compared performance of regular shopping scenarios with that of browse-only scenarios. Then, we measured the overhead of adding a middle-tier database cache by using a database cache with 0% hit rate. Then, we cached tables for the top 6 most frequent queries at the middle-tier and measured its performance while varying the workload on the backend database server. We then explored update propagation cost in the caching scheme. Finally, we examined the performance of clustered topologies.

4.1 Comparing Workload Characteristics

We tested the regular shopping scenario in the single box topology. We varied the number of concurrent users at the simulator and measured each user executing 100 web transactions. The backend database was restored after each run so that each run started with the same database content. The throughput is reported in terms of average number of web transactions per second, and the average response time is reported in terms of the number of seconds per web transaction. We also report the average response times (in seconds) per web interaction as TBrowse, TBuy, TOthers, and TOverAll. TBrowse refers to the time spent in browsing. TBuy includes the time spent in adding items to shopping carts, filling out address book, displaying order information, working out shipping details, and ordering. TOthers refers to the time spent in registered user logging on and new users registering. TOverAll is the weighted average response time per web interaction for all types of web interactions, with the weights being the occurrences of each type of interaction. These numbers are shown in Table 1. We also ran the browsing only workload on a single box server topology varying the number of concurrent users as shown in Table 2.

#users	1	5	10	30
#xacts/sec	0.5	0.8	0.8	1.0
secs/xact	1.9	6.2	11.2	30.1
TBrowse	0.1	0.5	0.8	3.0
TBuy	1.0	1.9	6.1	5.5
TOthers	0.2	1.0	3.7	3.0
TOverAll	0.2	0.7	1.2	3.2

Table 1: Regular Shopping Scenario on Single Box

Table 2:	Browsing-only	Scenario	on Single	Box

				-
#users	1	5	10	30
#xacts/sec	1.3	1.6	1.6	1.6
secs/xact	0.8	3.1	6.4	19.5
TOverAll	0.1	0.4	0.8	2.5

Not surprisingly, both the throughput and response times (per web transaction and per web interaction) of the browsing-only workload improved over those of the regular shopping workload. Nevertheless, both scenarios followed the same pattern: the throughput increased slightly from 1 user to 30 users, while the response time consistently increased proportional to the increase in the number of users. Since browsing represents the majority of the total workload (TOverAll in regular shopping scenario follows closely with the TBrowse value), and browsing-only scenario is much simpler to test, most of the following experiments are focused on browsing-only workloads.

4.2 Examining Overhead of Adding a Front End Cache

Adding a middle-tier database cache at the application server creates overhead by consuming resources on the application server machine. This is a common concern, especially when the middle-tier database cache is a full-strength DBMS and not a lightweight query processor, so we examine this overhead.

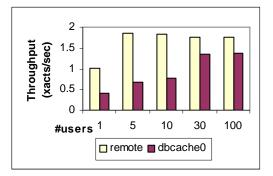
We configured WAS (WebSphere Application Server) on a server machine to let it use a local DB2 server, and used the DBCacheInit tool to create a database of all nicknames in the local DB2 referencing the backend database in a remote DB2 on another server machine. This makes the local DB2 act as a middle-tier DBCache with a 0% cache hit rate. We compared the performance of this *dbcache0* configuration and the remote DB configuration to examine the overhead.

We compare the throughput and web transaction response time of these configurations for varying number of concurrent users in Figure 7. The remote DB configuration is shown as *remote*, and the database cache with all nicknames *dbcache0*. As expected, dbcache0 was always worse than the remote DB case, because the backend server was not overloaded. This is because all the queries at the cache are misses and every query goes through two database servers. This made the performance of dbcache0 around one half of the remote DB case under a light load (less than 10 users), but when the number of concurrent users increased to 30, the difference became much less significant. This shows that although using a full strength DBMS as a middle-tier database cache adds some overhead, this overhead is insignificant when the server is fully loaded.

4.3 Examining Server Workload Sharing

In real world scenarios, e-business applications have a large number of online users, and the load can vary by a factor of 100 in daily operations [5]. When the backend database server is more heavily loaded, caching in the front ends is even more important to improve users' response time. Therefore, we set up a middletier cache database at a WAS machine as the front end and measured its performance varying the workload on the backend server.

From previous investigation on the browse-only workloads, we observed that the accesses of different query templates were highly skewed. We selected the top 8 most used query templates and cached in the local database the eight tables that they accessed. Queries on these eight tables consisted of 71% of the database queries in the browse-only scenario. In the later experiments, we also used this cache configuration for all DBCache cases.



The setup for varying the backend server workload in the

Figure 7: Overhead of Adding a Front End Cache with a 0% Cache Hit Rate

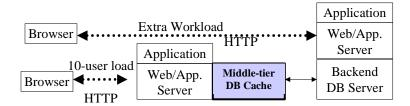


Figure 8: Setup for Varying Server Workload

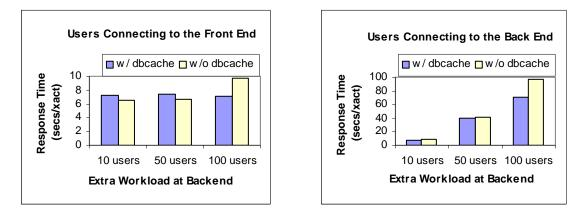


Figure 9: Caching Effect with Varying Server Workload

DBCache topology is shown in Figure 8. The goal is to vary the backend server workload and examine how caching can help. We achieved this by sending an extra browsing only workload to the backend directly. The setup for varying the backend server workload in the Remote topology is similar except that there is no middle-tier dbcache at the front end. Both the front-end response time and the backend response time were measured at the test driver (web client side). We compare the response times in the dbcache case with those in the remote case.

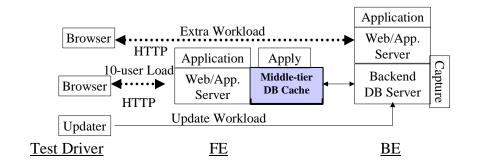
In Figure 9, we see that when the extra workload on the backend database was 10 or 50 users, adding a cache at the application server did not help. However, when the number of extra users on the backend reached 100, caching started to make a difference. The front-end response time was improved because the cache sheltered its users from the overloaded backend database server, and the backend response time was improved because the cache shared its server workload. Due to resource constraints, we were not able to test more than 100 users, but we believe that this caching benefit will be even more significant when the backend database server is more heavily loaded.

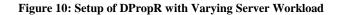
4.4 Examining Update Propagation Cost

This experiment was to examine how much performance impact the asynchronous update propagation process had on the on-line query performance. We set up DPropR on the backend database server and the WAS server with a DBCache. The capture program was running on the backend database server, and the apply program on the cache database. The cache database still had the eight tables cached and the other tables uncached. Since the cached *users* table was updated frequently in a regular-shopping scenario to update the *lastSession* field with the timestamp of the last log-on session for each registered user, we subscribed the *users* table for update propagation with the minimum frequency of 1 minute.

We still used the same extra workloads on the backend as in the previous experiment, and examined the update propagation cost in this setting. Besides sending a 10-user browsing-only workload to the front end WAS server with a DBCache and sending extra browsing-only workload to the backend database server with a WAS clone directly, we also sent an update workload on the lastSession field of the users table to the backend database server (shown in Figure 10). This lastSession field was updated with the current timestamp to simulate the actual update in a regular-shopping scenario when a registered user logged on. The update workload was executed without any waiting time between consecutive updates. The update throughput was measured to be 40-60 updates/second depending on the server load. We measured the performance impact of update propagation on the browsing workloads by measuring the response times at the simulated browsers.

We compared the with-dpropr-running case with the withoutdpropr-running case when the same updater was updating the backend database server. Figure 11 shows that in general asynchronous update propagation did not add significant overhead to the response time, although the capture program on the backend database server incurred around 20% overhead to the query workload when the extra load on the server was 100 users. The overhead caused by the apply program was low because the





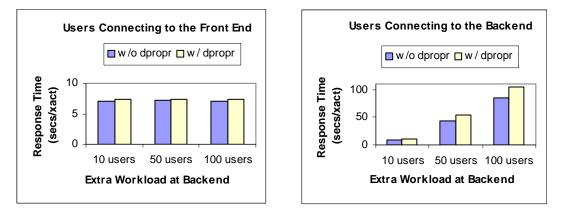


Figure 11: Update Propagation Cost with Varying Server Workload

database is heavily loaded under a CPU hog program.

apply program batched up updates for each propagation interval (1 minute), and each experiment lasted 20-30 minutes. The overhead caused by the capture program was reading the log and, when a log record relating to a subscribed table is found, performing an SQL insert into the changed data table (one of the control tables used by DPropR).

4.5 Clustering Web Application Servers

Finally, we compared the performance on clustered topologies (2-WAS and 3-WAS) with that on corresponding non-clustered topologies (1-WAS) to see how they were scaling with the number of WAS machines. Figure 12 shows the throughput and response times of a 30-user browsing-only workload when the backend

When the number of WAS machines increased, both clustered topologies improved the user response time, but clustered dbcache improved the throughput more than clustered remote DB topology. This implies that (1) For the clustered remote DB topology, simply increasing the number of application servers does not scale up the entire system under a heavy load, and causes the backend database server to become the bottleneck. (2) Clustered DBCache topology shares the backend database server workload, and it can scale up throughput better by adding more cache nodes. We are interested in adding more WAS nodes to further examine the scale-up effect for clustered topologies.

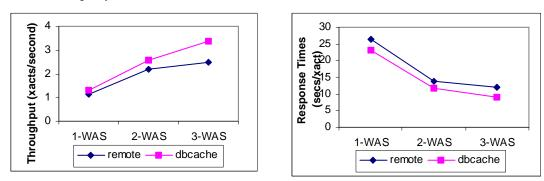


Figure 12: Varying Number of WAS machines

4.6 Discussion

By running the benchmark and its modifications in various configurations, we show that both application servers and backend database servers can be bottlenecks under different workloads. Application servers are mostly CPU intensive under e-Commerce workloads, but they can scale to a large number of users by replicating (together with replicated applications) to multiple nodes. In general, single node commercial database servers consume much less CPU resource than application servers, but they can also become a bottleneck under heavy loads.

One approach to scaling the backend database when it is a bottleneck is to use a more expensive SMP/MPP system – while this approach helps increase the scalability of the system, it does not address the performance, flexibility and availability concerns. It is also more expensive compared to the DBCache approach where cheaper and less reliable machines can be used to run the application servers with DBCache.

Due to resource constraints, we were not able to test more than 100 simulated users, more than 3 WCS nodes, or separating the application servers from the DB server by a wide area network. However, from the trends shown in the experiments, we believe that middle-tier database caching on the application servers can improve server scalability. If these data caches are deployed with edge servers, they can also bring content closer to users and improve performance in terms of response time. Performance can also be enhanced when the application server and the database are geographically separated by a wide-area network, as is common for many customers. Finally, by continuing to provide limited service based on cached data, this approach also increases availability of the web site. Many issues relating to database caching in application and edge servers are discussed in [18].

5. RELATED WORK

Products most relevant to ours are the Database Cache of Oracle's 9i IAS (Internet Application Server) [19] and TimesTen's Front-Tier [22]. Oracle's Database Cache caches full tables using a fullfledged Oracle DBMS, and relies on replication tools to asynchronously propagate updates from the backend database to the cache. TimesTen's Front-Tier is a caching product based on their in-memory database technology. One advanced feature of Front-Tier is that users can create cache views at the Front-Tier, which can be a subset of tables and join views. Unlike Oracle and our DBCache, updates are performed at the Front-Tier cache, and propagated to the backend database at transaction commit time (or the propagation to the backend can also be done asynchronously).

A major difference between our work and these existing products is that our cache has distributed query processing capability. This is because we leverage DB2's federated features so that query plans at the cache can involve both sites in a costbased manner [20]. In contrast, Oracle's query routing happens at the OCI layer before a statement reaches the cache database. Consequently, the statement is either entirely executed at the backend database or entirely at the cache database. Similarly, applications using TimesTen's Front-Tier must be aware of the cache content and issue queries on cached content and on the backend database separately.

Caching for data-intensive web sites have been recently studied in [2], [3], [7], [16], [17], and [24]. They focused on caching dynamically generated web pages, HTML fragments, XML fragments, or query results from outside of a DBMS (except [24] investigated using the backend database to cache intermediate query results as materialized views). Our focus is to engineer a full-strength DBMS into a middle-tier database cache from inside out, and improve availability and performance for applications without making any changes to them.

Finally, previous work on materialized views [9] and caching for heterogeneous systems ([1], [4]), client-server database systems ([6], [14]), and OLAP systems [8] are relevant to our work. Most of the techniques proposed in these papers are suitable for specific types of applications, for example, keyword based search, mobile navigation, or computation intensive OLAP queries. Compared to these applications, e-Commerce applications are usually simple OLTP-style queries but require reliability, scalability, and maintainability. Consequently, we choose simple table level caching using an industrial strength DBMS.

6. CONCLUSIONS AND FUTURE WORK

We have examined the opportunities in e-Commerce applications for middle-tier database caching by running an e-Commerce benchmark on typical web site architectures. We observed that e-Commerce applications generated a large number of simple OLTP-style queries, their table accesses are highly skewed on a few read-dominant tables, and there was a clear separation between write-dominant tables and read-dominant tables. We demonstrated that web application clones could scale up to heavy loads and the backend database server eventually becomes the performance bottleneck in the system.

We have presented our prototype implementation of a middle-tier database cache. By extending DB2's federated features, we turned a DB2 instance into a DBCache without changing user applications. The novelty of this extension is that query plans at the cache may involve both the cache and the remote server based on cost estimation. Through experiments, we showed that the overhead of adding a full-strength DBMS as a middle-tier database cache was insignificant for e-Commerce workloads. Consequently, middle-tier database caching improved users response time significantly when the backend database server was heavily loaded.

Future work includes extending the DBCache prototype to handle special SQL data types, statements, and user defined functions. We are also investigating alternatives for handling updates. Usability enhancements, such as cache performance monitoring, and dynamic identification of candidate tables for caching are important directions for us to pursue.

7. ACKNOWLEDGEMENTS

We would like to thank Mehmet Altinel for his helpful suggestions on the paper, Larry Brown for setting up and testing the prototype on NT, and Kiran Mehta and Dan Wolfson for discussions about our architecture. We would also like to thank Satya Dash, Joseph Fung, Jim Kleewein, Peter Schwarz, and David Tolleson for answering our questions on the ECDW benchmark, DB2 federated features, and DPropR.

8. REFERENCES

- [1] Sibel Adali, K. Selçuk Candan, Yannis Papakonstantinou, and V. S. Subrahmanian. Query Caching and Optimization in Distributed Mediator Systems. Proc. ACM SIGMOD International Conference on Management of Data, Montreal, Quebec, Canada, June 1996.
- [2] K. Selçuk Candan, Wen-Syan Li, Qiong Luo, Wang-Pin Hsiung, and Divyakant Agrawal. Enabling Dynamic Content Caching for Database-Driven Web Sites. Proc. ACM SIGMOD International Conference on Management of Data, Santa Barbara, May 2001.
- [3] Jim Challenger, Arun Iyengar, and Paul Dantzig. A Scalable System for Consistently Caching Dynamic Web Data. IEEE INFOCOM 1999.
- [4] Boris Chidlovskii, Claudia Roncancio, and Marie-Luise Schneider. Cache Mechanism for Heterogeneous Web Querying. Proc. 8th World Wide Web Conferences (WWW8), Toronto, Canada, 1999.
- [5] Mike Conner, George Copeland, and Greg Flurry. Scaling Up e-Business Applications with Caching. DeveloperToolbox Technical Magazine, August 2000. http://service2.boulder.ibm.com/devtools/news0800/art7.htm
- [6] Shaul Dar, Michael J. Franklin, Björn Þór Jónsson, and Divesh Srivastava, Michael Tan. Data Caching and Replacement. Proc. Very Large Data Bases Conference, Bombay, India, 1996.
- [7] Anindaya Datta, Kaushik Dutta, Helen M. Thomas, Debra E. VanderMeer, Krithi Ramamritham, and Dan Fishman. A Comparative Study of Alternative Middle Tier Caching Solutions to Support Dynamic Web Content Acceleration. Proc. Very Large Data Bases Conference, Roma, Italy, 2001.
- [8] Prasad Deshpande, Karthikeyan Ramasamy, Amit Shukla, and Jeffrey F. Naughton. Caching Multidimensional Queries Using Chunks. Proc. ACM SIGMOD International Conference on Management of Data, Seattle, 1998.
- [9] Ashish Gupta and Inderpal Singh Mumick (Editors). Materialized Views: Techniques, Implementations, and Applications. The MIT Press, 1999.

- [10] IBM. DB2 DataJoiner. http://www-4.ibm.com/software/data/datajoiner/
- [11] IBM.DB2 DataPropagator. http://www-4.ibm.com/software/data/DPropR/
- [12] IBM. DB2 System Monitor Guide and Reference. http://www-4.ibm.com/cgibin/db2www/data/db2/udb/winos2unix/support/document.d2 w/report?fn=db2v7f0frm3toc.htm
- [13] IBM. WebSphere Commerce Suite. http://www-4.ibm.com/software/webservers/commerce/wcs51.html
- [14] Arthur M. Keller and Julie Basu. A Predicate-based Caching Scheme for Client-Server Database Architectures. The VLDB Journal 5(1): 35-47 (1996).
- [15] Donald Kossmann, Michael J. Franklin, and Gerhard Drasch. Cache Investment: Integrating Query Optimization and Distributed Data Placement. ACM Transactions on Database Systems (TODS), December 2000
- [16] Alexandros Labrinidis and Nick Roussopoulos. WebView Materialization. ACM SIGMOD International Conference on Management of Data, Dallas, Texas, 2000.
- [17] Qiong Luo and Jeffrey F. Naughton. Form-Based Proxy Caching for Database-Backed Web Sites. Proc. Very Large Data Bases Conference, Roma, Italy, 2001.
- [18] C. Mohan. Caching Technologies for Web Applications. Tutorial at Very Large Data Bases Conference, Roma, Italy, 2001. http://www.almaden.ibm.com/u/mohan/Caching_VLDB2001 .pdf
- [19] Oracle Corporation. Oracle Internet Application Server Documentation Library. http://technet.oracle.com/docs/products/ias/doc_index.htm
- [20] Mary Tork Roth, Fatma Ozcan, Laura M. Haas: Cost Models DO Matter: Providing Cost Information for Diverse Data Sources in a Federated System. Proc. Very Large Data Bases, Edinburgh, Scotland, 1999
- [21] Segue Software, Inc. SilkPerformer. http://www.segue.com/html/s_solutions/s_performer/s_performer.htm
- [22] TimesTen. TimesTen Front-Tier. http://www.timesten.com/products/fronttier/index.html
- [23] Transaction Processing Performance Council. TPC-W Benchmark. http://www.tpc.org/tpcw/default.asp
- [24] Khaled Yagoub, Daniela Florescu, Valérie Issarny, and Patrick Valduriez. Building and Customizing Data-Intensive Web Sites Using Weave. Proc. Very Large Data Bases Conference, Cairo, Egypt, 2000.